DON'T BE A RIGHT-OF-WAY THIEF

Wait your turn or get a ticket!

Pushy, dangerous behavior on the street is rude and illegal, whether you're driving a car or riding a bike. Slow down, pay attention and take your turn. **STOP** and **YIELD** when you're supposed to and you'll not only keep things safer on the streets, you'll avoid getting a ticket.



- *Red means STOP* don't bully your way through, give way and wait your turn "first come, first served".
- Always yield to pedestrians, especially at crosswalks, especially when turning.
- Pay attention when passing bicycles leave room (at least three feet) and merge safely after you're past.
- *Stay off the sidewalk* don't ride your bicycle there don't park your car there.

Showing respect is always a good idea, especially on the street. Give way as appropriate – it might keep someone from getting hurt, and it might keep you from getting a ticket.



Don't steal someone else's turn!





DON'T BE A RIGHT-OF-WAY THIEF

Wait your turn or get a ticket!

Pushy, dangerous behavior on the street is rude and illegal, whether you're driving a car or riding a bike. Slow down, pay attention and take your turn. **STOP** and **YIELD** when you're supposed to and you'll not only keep things safer on the streets, you'll avoid getting a ticket.



- Red means STOP don't bully your way through, give way and wait your turn "first come, first served".
- Always yield to pedestrians, especially at crosswalks, especially when turning.
- Pay attention when passing bicycles leave room (at least three feet) and merge safely after you're past.
- *Stay off the sidewalk* don't ride your bicycle there don't park your car there.

Showing respect is always a good idea, especially on the street. Give way as appropriate – it might keep someone from getting hurt, and it might keep you from getting a ticket.



Don't steal someone else's turn!





sfbike.org/edu

BICYCLE RIDERS & DRIVERS CAN SHARETHE ROAD

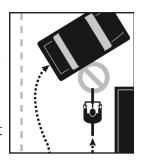
HERE'S HOW TO SHARE

Bicycling in San Francisco is growing in popularity – help keep the city's streets safe, healthy, and happy by paying attention to a few basics for sharing the road:

Avoid the "right hook" (bike & car right-turn crash)

Drivers: Watch for bicycles to your right when turning right (and take care when passing).

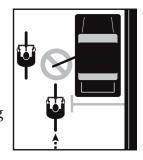
Bicycle riders: Merge *behind* cars at intersections, *not beside* – don't get caught in the pinch.



Avoid "dooring" (bike & car door crash)

Drivers: Look twice before you open a door into traffic on either side of your car, it's your legal responsibility.

Bicycle riders: Take the lane, outside of the door zone – you're much safer riding predictably out in the traffic lane than close to car doors that could open.



Signal your turns

Let everyone know where you're going, don't make them guess – use your hand or your turn signal.

Always yield to pedestrians

Especially at crosswalks, especially when turning.



SFMTA



BICYCLE RIDERS & DRIVERS CAN SHARETHE ROAD

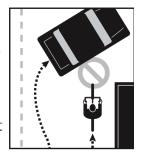
HERE'S HOW TO SHARE

Bicycling in San Francisco is growing in popularity – help keep the city's streets safe, healthy, and happy by paying attention to a few basics for sharing the road:

Avoid the "right hook" (bike & car right-turn crash)

Drivers: Watch for bicycles to your right when turning right (and take care when passing).

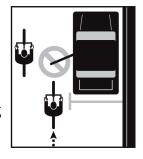
Bicycle riders: Merge *behind* cars at intersections, *not beside* – don't get caught in the pinch.



Avoid "dooring" (bike & car door crash)

Drivers: Look twice before you open a door into traffic on either side of your car, it's your legal responsibility.

Bicycle riders: Take the lane, outside of the door zone – you're much safer riding predictably out in the traffic lane than close to car doors that could open.



Signal your turns

Let everyone know where you're going, don't make them guess – use your hand or your turn signal.

Always yield to pedestrians

Especially at crosswalks, especially when turning.



SFMTA

